

Mathematical modelling of thin layer solar drying of whole okra (Abelmoschus esculentus (L.) Moench) pods

^{1*}Ismail, M.A. and ²Ibn Idriss, E.M.

¹Department of Agricultural Systems Engineering, College of Agricultural and Food Sciences, King Faisal University, P.O. Box 420, Al-Hassa 31982, Kingdom of Saudi Arabia ²General Directorate of Technology Transfer and Extension, Federal Ministry of Agriculture and Forests, Khartoum, Sudan (former)

Article history

<u>Abstract</u>

Received: 2 January 2013 Received in revised form: 11 March 2013 Accepted: 14 March 2013

Keywords

Okra pods Mathematical modelling Thin layer Solar drying A flat plate type natural convective solar dryer was designed and constructed for conducting thin layer drying experiments of whole okra pods. Determination of the air-drying characteristics of thin layer solar drying process of whole okra pods and simulation of thin layer solar drying process of whole okra pods and simulation of thin layer solar drying process of whole okra pods by two drying models, namely; Newton (Lewis) model and Page model were investigated. The drying process of whole okra pods was carried out during three successive days interrupted by two night periods. The drying air is heated by the solar dryer satisfactory and the maximum attained difference between air temperature inside the solar collector and the ambient temperatures was 41.9°C. The dramatic moisture reduction of okra pods took place during the first day of the drying process. Okra pods were dried from a decimal initial moisture content of about 5.51 d.b. (84.64% w.b.) to a decimal final moisture content of about 5.51 d.b. (84.64% w.b.) to a decimal final moisture content of about 5.51 d.b. (P < 0.05). The two tested drying models model was 0.88, while for Page model it was 1.0 (P < 0.05). The two tested drying models predicted whole okra pods drying process adequately but Page predictions were more accurate.

© All Rights Reserved

Introduction

Okra (Abelmoschus esculentus (L.) Moench) is an economically important vegetable crop grown in tropical and sub-tropical parts of the world. This crop is suitable for cultivation as a garden crop as well as on large commercial farms (Tripathi et al., 2011). The largest ten producers are India, Nigeria, Sudan (former), Iraq, Côte d'Ivoire, Pakistan, Egypt, Ghana, Saudi Arabia and Cameron. World okra production was 6,876,584 MT, while Sudan (former) okra production was 256,000 MT (FAOSTAT, 2010). Okra is known by many local names in different parts of the world. It is called lady's finger in England, gumbo in the United States of America, guinogombo in Spanish, guibeiro in Portuguese, bhindi in India, bamya in some Arabic countries and Turkey (Tripathi et al., 2011). Okra probably originates in East Africa, quite possible in Ethiopia (Doymaz, 2005). It is a tender plant and grown nearly in all parts of the Sudan (former). It is consumed by almost all the Sudanese either as green immature pods (fried or cooked or in soup or stews) or sun dried and ground into a powdery form locally known as "wieka" which is used as an ingredient in the preparation of a or as an additive for soups, salads and stews. It provides some amount of vitamins, dietary fibre, energy and minerals (Doymaz, 2005). It is commonly processed into soup and stew but in addition can be used in processing of other food items such as candies and in salad dressing and cheese spreads (Owolarafe and Shotonde, 2004). Drying is one of the oldest methods of food preservation and it represents a very important aspect of food processing. The main aim of drying products is to allow longer periods of storage, minimise packaging requirements and reduce shipping weights. Sun drying is the most common method used to preserve agricultural products in many parts of the world. However, it has some problems related to the contamination with dust, soil, sand particles and insects and being weather dependent. Also, the required drying time can be quite long. Therefore, the drying process should be undertaken in closed equipment to improve the quality of the final product (Domyaz, 2006). Okra is traditionally preserved by drying on various surfaces such as the ground, racks, trays and concrete floors. Therefore, an effective means of overcoming the problems of sun drying is

favourable Sudanese soup (Osman, 2005). Okra can be consumed as a fresh vegetable, a cooked vegetable

to dry the okra and other vegetables with solar and hot-air dryers (Doymaz, 2005). Solar drying refers to the methods of use of sun energy for drying but excludes open-air sun drying. The justification for the use of solar dryers is that: they may be more effective than sun drying and have lower operating costs than mechanized dryers. Solar dryers can be constructed from locally available materials at a relatively low capital cost and there are no fuel costs. Thus, they can be useful in areas where fuel or electricity are expensive, land for sun drying is in short supply or expensive, sun shine is plentiful but the air humidity is high. Moreover, they may be useful as a means of heating air for artificial dryers to reduce fuel costs. Sudan (former) lies within the tropics between latitudes 22°N and 3°N. Like many other countries of the tropics, Sudan (former) is blessed with plentiful sun shine all the year round, where the duration of the sun shine ranges from 10-12 hours daily with average solar radiation of more than 20 MJ m⁻² day⁻¹ (Akoy, 2000). Solar dryers must be properly designed in order to meet particular drying requirements of agricultural products and give satisfactory performance concerning energy requirements. The prediction of drying rate of the specific crops under various conditions is of importance for the design of the drying systems. Full-scale experimentation for different products and systems configurations is sometimes costly and not possible. The use of a simulation model is a valuable tool for prediction of performance of solar drying systems (Sacilik et al., 2006). Many investigators have carried out mathematical modelling and experimental studies on the thin layer drying of various vegetables and fruits. For example, potato slices (Aghbashlo et al., 2009), onion slices (Arslan and Özcan, 2010), coroba slices (Corzo et al., 2008), okra (Doymaz, 2005), sweet cherry (Doymaz and Ismail, 2011), mango slices (Goyal et al., 2006), pistachios (Kouchakzadeh and Shafeei, 2010) and carrots (Zielinska and Markowski, 2010). However, there is little information about thin layer solar drying process of okra in the literature. Therefore, the objectives of this study were: (i) determination of the air-drying characteristics of thin layer solar drying process of whole okra pods and (ii) simulation of thin layer solar drying process of whole okra pods by testing two drying models.

Materials and Methods

Experimental dryer

A flat plate type natural convective solar dryer was designed and constructed from local materials at the Workshop of the Department of Agricultural Engineering, Faculty of Agriculture, University of Khartoum, Sudan (former). The constructed dryer consisted of a drying chamber and a solar collector combined in one unit. The solar collector comprises a rectangular prism frame (1050.8 mm long, 1050.8 mm wide and 300.8 mm high) which was made of steel square tubing (25.4 mm x 25.4 mm) with a wall thickness of 1.25 mm. Five masonite sheets 3 mm thick were externally fixed by rivets onto five sides of the frame except the upper one. Another five steel sheets 2 mm thick were internally welded onto five sides of the frame except the upper one. Glass wool was inserted in gap between the masonite and the steel sheets and was used as an insulator. The metal sheets were painted in black in order to absorb more solar radiation. One square panel of 4 mm thick transparent glass (1025.4 mm x 1025.4 mm) was glued to the upper side of the frame with silicon rubber sealant. The drying chamber consisted of two cylinders made of steel sheets 2 mm thick and were fitted coaxially. The inner cylinder is removable with a perforated base and was used for holding whole okra sample during drying process. The solar collector was welded to the drying chamber. The solar dryer was placed on a trapezoidal support (300 mm high at the front and 570 mm high at the back) which was made of angle irons (38.1 x 38.1 mm). The trapezoidal shape of the angle iron support was intended to incline the glass cover of the solar collector at an angle of 15° due South, which is the inclination angle of the latitude of the experimental site. The constructed dryer was used in conducting the thin layer drying experiments of whole okra pods. A schematic view of the experimental solar dryer setup is shown in Figure 1.

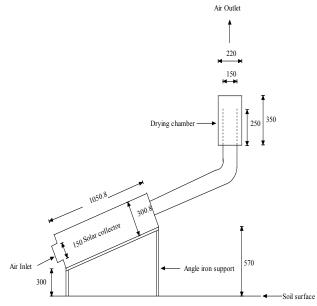


Figure 1. Schematic view of the experimental solar dryer setup (all dimensions in mm)

Experimental procedure

Fresh whole okra pods were purchased from the local market of Khartoum North, Sudan (former) and kept in a refrigerator at 4°C before commencing the study experiments. The initial moisture content of okra was determined using AOAC (1965) method and was found to be 84.64% (w.b.). In this method triplicate representative samples of 5 g each of whole okra pods were taken from the okra lot and were cut into slices of approximately 5 ± 0.1 mm thickness by using a sharp stainless steel knife. The sliced okra samples were put into three empty metal moisture cans of known weights. The moisture cans were then put inside a hot air oven set at a temperature of 105°C for 24 hours. After the 24 h drying time the moisture cans were removed from the oven and placed into a desiccator until they got cold. The loss in weight of okra samples was recorded using a digital balance of \pm 0.01 g accuracy (YSS-620, Yamato Scale Co, Ltd, Akashi, Japan) and expressed as their initial moisture content values on wet basis and dry basis as calculated by equations 1 and 2, respectively.

$$M_{0\rm wb} = \frac{W_1 - W_2}{W_0} \qquad (1)$$
$$M_{0\rm db} = \frac{W_1 - W_2}{W_3} \qquad (2)$$

where,

 M_{0vb} = initial moisture content of okra sample on wet basis, decimal

 W_1 = weight of undried okra sample + weight of metal moisture can, g

 W_2 = weight of dried okra sample + weight of metal moisture can, g

 W_0 = initial weight of undried okra sample, g

 M_{0db} = initial moisture content of okra sample on dry basis, decimal

 W_3 = final weight of dried okra sample, g

A sample of 12.09 g of whole okra pods was uniformly spread in a thin layer on the perforated base of the inner cylinder of the drying chamber. The initial wet weight of the whole okra sample was recorded using the digital balance. Daily the thin layer solar drying experiments were started at 9:00 and at terminated at 18:00. The losses in weight of drying okra sample were recorded at intervals of one hour due to the slow change in the moisture content of the okra pods and each weighing took about 30 s in order to avoid any moisture exchange between the okra pods and the surrounding atmosphere. The recorded losses in weight of drying okra sample were then converted into corresponding moisture contents on wet basis and dry basis by using equations 3 and 4, respectively as reported by (Ekechukwu, 1999).

$$M_{twb} = 1 - \left[\frac{(I - M_{0wb}) * W_0}{W_t} \right]$$
(3)
$$M_{tdb} = \left[\frac{(M_{0db} + 1) * W_t}{W_0} \right] - 1$$
(4)

where,

 M_{twb} = moisture content of okra sample on wet basis at time t, decimal

 W_t = weight okra sample undergoing drying at time t, g

 M_{tdb} = moisture content of okra sample on dry basis at time t, decimal

At the end of each drying day the whole okra pods sample was wrapped by aluminum foil in order to prevent moisture exchange between the sample and the surrounding atmosphere. The thin layer solar drying experiments were run until constant weight of okra sample was reached and it this was achieved at the end of the first day. To make sure that the okra sample reached a constant weight, the drying experiments were extended for another two days i.e. the drying experiments took three consecutive days interrupted by two night periods. During the thin layer drying experiments air temperatures measurements were made by using copper-constantan thermocouples of \pm 0.2°C accuracy connected to a data logger (2e Delta T-logger, Delta-T Device Ltd, Cambridge, UK) which was configured to record at intervals of one hour. The measurements were taken for (i) ambient, (ii) at inlet of the solar collector, (iii) inside the solar collector and (vi) at outlet of the drying chamber.

Modelling of thin layer solar drying of whole okra pods

Thin layer drying mean to dry as one layer of sample particles or slices. Thin layer drying models (moisture ratio equations) that describe the drying phenomenon of agricultural materials mainly fall into three categories, namely theoretical, semitheoretical and empirical. The first takes into account only internal resistance to moisture transfer while the other two consider only external resistance to moisture transfer between product and air (Akpinar, 2006; McMinn, 2006). Among semi-theoretical thin layer drying models, the Newton (Lewis) model, Page model, the modified Page model, the Henderson and Pabis model, the logarithmic model, the twoterm model, the two-term exponential, the diffusion approach model, the modified Henderson and Pabis model, the Verma et al. model and the Midilli-Kucuk model are used widely (Akpinar, 2006).

Newton model describes that the moisture transfer from the foods and agricultural materials can be seen as analogous to the flow of heat from a body immersed in cool fluid. This model assumes negligible internal resistance, which means no resistance to moisture movement from within the material to the surface of the material. By comparing this phenomenon with Newton's law of cooling, the drying rate is proportional to the difference in moisture content between the material being dried and equilibrium moisture content at the drying air condition as:

$$MR = \exp(-kt) \tag{5}$$

where,

MR = moisture ratio, dimensionless k = drying rate constant, h⁻¹ t = drying time, h

This model was used primarily because it is simple (Kashaninejad *et al.*, 2005). The only drawback, however, it underestimates the beginning of the drying curve and overestimates the later stages (Simal *et al.*, 2005).

Page model suggests a two constant empirical modification of the Newton model to correct for its shortcomings. This model has produced good fits to describe drying of many foods and agricultural products (Kashaninejad *et al.*, 2005). This model is expressed as:

$$MR = \exp(-kt^n) \qquad (6)$$

where,

MR = moisture ratio, dimensionless k = drying rate constant, h⁻¹ t = drying time, h n = constant

The experimental drying curve of whole okra pods was fitted using Newton (Lewis) and Page model as reported by previous works (Arslan *et al.*, 2010; Arslan and Özcan, 2010; Doymaz, 2010; Jazini and Hatamipour, 2010; Kaleta and Górnicki, 2010; Xanthopoulos *et al.*, 2010; Dissa *et al.*, 2011; Meziane, 2011).

The moisture ratio (MR) in equations 5 and 6 is calculated using equation 7 as follows:

$$MR = \frac{\left(M_{\rm tdb} - M_{\rm edb}\right)}{\left(M_{\rm 0db} - M_{\rm edb}\right)} \tag{7}$$

where,

 M_{edb} = equilibrium moisture content of okra sample on dry basis, decimal MR has been simplified to M_t/M_0 by some investigators (Wang *et al.*, 2007; Akpinar and Bicer, 2008; Madhiyanon *et al.*, 2009; Meziane, 2011) because of the continuous fluctuation of the relative humidity of the drying air during the thin layer solar drying of okra pods. The constant(s) of the two tested drying models were calculated experimentally by normalization (linearization) the equation form for each model by employing the linear regressing technique using Microsoft[®] Office Excel 2003 software. The normalized form of Newton (Lewis) and Page models are given by equations 8 and 9, respectively.

$$\ln(MR) = -kt \quad (8)$$
$$\ln[-\ln(MR)] = -\ln(k) + n\ln(t) \quad (9)$$

In equation 8 "k" represents the slope of the straight line, whereas "lnk" and "n" in equation 9 represent the intercept and slope of the straight line, respectively. The goodness of fit of the two tested drying models to the experimental data was evaluated based on criteria such as as: the two sample independent t-test and in addition to three statistical parameters namely; average model error (AME), average absolute difference (AAD) and standard error of estimate (SEE) or sometimes is known as root mean square of error (RMSE). AME, AAD and SEE are calculated by equations 10, 11 and 12, respectively.

$$AME = \frac{\sum_{i=1}^{n} (\exp_{i_{i}} - pred_{i_{i}})}{N} \quad (10)$$
$$AAD = \frac{\sum_{i=1}^{n} (abs(\exp_{i_{i}} - pred_{i_{i}}))}{N} \quad (11)$$
$$SEE = \sqrt{\frac{\sum_{i=1}^{n} (\exp_{i_{i}} - pred_{i_{i}})^{2}}{N}} \quad (12)$$

where,

AME = average model error expressed as moisture content on dry basis, decimal

 $exp_{i} = i^{th}$ observation for the experimental moisture content on dry basis, decimal

 $pred_{i} = i^{th}$ observation for the predicted moisture content on dry basis, decimal

N = number of observations

AAD = average absolute difference expressed as moisture content on dry basis, decimal

SEE = standard error of estimate expressed as moisture content on dry basis, decimal

Abbouda (1984) stated that an accurate model

Table 1. Two-sample independent t-test in the sample means (expressed as moisture content on dry basis, decimal) of experimental and predicted moisture contents by the two tested drying models

Model name	95% confidence interval for $\mu_1 = \mu_2$	$\mu_1 = \mu_2 \text{ vs } \mu_1 \neq \mu_2$			
		t_0	t _t	Р	df
(Lewis) model	(-1.62, 1.88)	0.15	2.11	0.88	17
Pagemodel	(-1.79, 1.79)	-0.00	2.11	1.0	17

 μ_{1} = population mean of the experimental moisture

content on dry basis, decimal

 μ_2 = population mean of the predicted moisture

 t_0 = calculated value of test statistic

 t_t = tabulated value of the upper $\alpha/2$ percentage

point of the t-distribution

P = probability or percent risk of being wrong if

the null hypothesis (H_{a}) is rejected

df = degrees of freedom

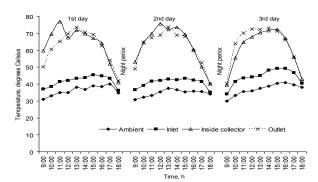


Figure 2. Air temperatures of ambient, at inlet of solar collector, inside solar collector and at outlet of solar collector during the three days of the drying process

should have an average model error (*AMA*) and an average absolute difference (*AAD*) close to zero and a small standard error of estimate (*SEE*). MINITAB statistical, Release 13.30 software was used for carrying out the statistical analysis for validation of the two drying models being tested. A computer programme using Turbo Pascal for Windows, Version 1.5 was then written for each of the two tested drying models for simulating the drying process of whole okra pods during the first day (effective drying period).

Results and Discussion

Determination of the air-drying characteristics of thin layer solar drying process of whole okra pods

Figure 2 shows air temperatures for ambient, at the inlet of the solar collector, inside the solar collector and at the outlet of the drying chamber during the three days of the drying process of okra pods. The interruptions of the lines in the figure represent two overnight periods during the drying

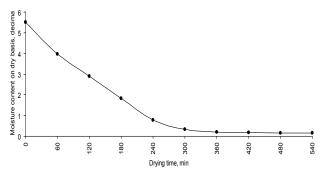


Figure 3. Drying curve of moisture content versus drying time of whole okra pods during the first day of the drying process

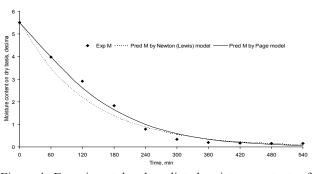


Figure 4. Experimental and predicted moisture contents of whole okra pods during the first day of the drying process

process. The four temperatures start to increase in the morning, reach the maximum at noon and then decrease towards evening. From the figure it is clear that air temperatures inside the solar collector and at the outlet of the drying chamber temperatures are close to each other, whereas the same can be said for air temperatures of the ambient and at the inlet of the solar collector. The maximum attained difference between air temperature inside the solar collector and the ambient temperatures is 41.9°C. This shows that the drying air is heated by the dryer satisfactory.

Figure 3 shows the drying curve of whole okra pods and it was obtained by plotting moisture content versus drying time for the first day of the drying process of okra pods. The data of the first day was chosen because the dramatic moisture reduction of okra pods took place in that day. Okra pods started drying from a decimal initial moisture content of about 5.51 d.b. (84.64% w.b.) to a decimal final moisture content of about 0.16 d.b. (13.61% w.b.). From the figure it is clear that the drying process occurs in falling rate period i.e. there is no constant rate drying period in the drying of okra pods. This indicates that diffusion is the most likely the dominant physical mechanism governing moisture movement within the okra pods. Similar results were obtained by Akpinar and Bicer (2008) for long green pepper, Doymaz (2005) for okra, Doymaz (2006) for mint leaves, Doymaz (2007) for tomatoes, Doymaz (2010)

content on dry basis, decimal

Table 2. Average model error (AMA), average absolutedifference (AAD) and standard error of estimate (SEE)between experimental and predicted moisture contents bythe two tested drying modelsexpressed as moisture contenton dry basis, decimal

Modelname	AME	AAD	SEE
(Lewis) model	0.128	0.224	0.324
Pagemodel	-0.001	0.125	0.160

for Amasya red apples, Madhiyanon *et al.* (2009) for chopped coconut and Meziane (2011) for olive pomace. Also it is clear that at the end of the first day of the drying process an equilibrium state is attained. Similar types of observations were given by Ayoub (2006) for tomato slices, Elzaki (2008) for banana slices and Salih (2008) for guava slices.

Simulation of thin layer solar drying process of whole okra pods

Figure 4 shows the experimental (measured) and predicted moisture contents by Newton (Lewis) and Page models. Newton model tends to under predict the early stages and slightly over predict the later stages of the drying curve, while Page model gives good fit to experimental data of the drying curve. The less accurate prediction of moisture contents of okra pods given by Newton model could be attributed to the fact that, this model assumes negligible internal resistance to moisture movement from within the material to the surface of the material. This result is in an agreement with findings of Simal et al. (2005). Table 1 shows the two-sample t-test to see if there is any difference in the sample means (expressed as moisture content on dry basis, decimal) of the experimental and the predicted moisture contents of whole okra pods. The probability of being wrong if the null hypothesis is rejected for Newton (Lewis) model is 0.88, while for Page model it is 1.0 (P <0.05). Also since the null hypothesis $(H_2; \mu_1 = \mu_2)$ holds true i.e. $| t_o | < t_t$ for the two tested drying models. This indicates that on the basis of the sampling in each of the methods (experimental and prediction by the two drying models) of moisture content determination, there is insufficient evidence to reject the null hypothesis. In other words on the basis of the present data there is no difference between the two methods regarding the determination of moisture content of whole okra pods. Also this confirms that the two tested drying models predict the whole okra pods drying process adequately. Table 2 shows the three statistical parameters AME, AAD and SEE for both Newton (Lewis) and Page drying models. With regard to Newton (Lewis) model, the AME, AAD and SEE are 0.128, 0.224 and 0.324, respectively expressed as moisture content on dry basis, decimal.

While for Page model, these parameters are -0.001, 0.125 and 0.160, respectively. These values show that the two tested drying models predict whole okra pods drying process adequately, but Page predictions are in close agreement with experimental data. Similar findings were reported by Aghbashlo *et al.* (2009) for potato slices, Doymaz (2004) for carrots, Doymaz (2005) for okra, Sharma *et al.* (2005) for onion slices and Singh *et al.* (2008) for water chestnut.

Conclusions

The solar dryer increased the capacity the drying air in order to take more moisture from okra pods. The constructed solar dryer could be used as a simple, cheap and fast tool for drying whole okra pods in many rural parts of the Sudan (former). The drying process of whole okra pods could be accomplished safely during one day. Since no constant rate drying period in the drying of okra pods was observed, the average initial moisture content of okra pods was less than their critical moisture content. Moisture diffusion was the dominant physical mechanism governing moisture movement within the okra pods. The two tested drying models predicted whole okra pods drying process adequately but Page predictions were more accurate.

References

- Abbouda, S.K. 1984. Heat and mass transfer in stored milo. Manhattan, Kansas, USA: Kansas State University, Ph.D. thesis.
- Aghbashlo, M., Kianmehr, M.H. and Arabhosseini, A. 2009. Modeling of thin-layer drying of potato slices in length of continuous band dryer. Energy Conversion and Management 50: 1348–1355.
- Akoy, E.O.M. 2000. Construction and performance testing of a forced convective solar dryer. Khartoum, Sudan (former): University of Khartoum M.Sc. thesis.
- Akpinar, E.K. 2006. Determination of suitable thin layer drying curve model for some vegetables and fruits. Journal of Food Engineering 73: 75-84.
- Akpinar, E.K. and Bicer, Y. 2008. Mathematical modelling of thin layer drying process of long green pepper in solar dryer and under open sun. Energy Conversion and Management 49: 1367–1375.
- AOAC. 1965. Official Methods of Analysis of AOAC International, 15th Ed.; Association of Official Analytical Chemists: Washington, DC.
- Arslan, D. and Özcan, M.M. 2010. Study the effect of sun, oven and microwave drying on quality of onion slices. LWT - Food Science and Technology 43: 1121-1127.
- Arslan, D., Özcan, M.M. and Mengeş, H.O. 2010. Evaluation of drying methods with respect to drying parameters, some nutritional and colour characteristics of peppermint (*Mentha* x piperita L.). Energy

Conversion and Management 51: 2769–2775.

- Ayoub, A.A.E. 2006. Mathematical modelling of solar drying of tomato slices. Khartoum, Sudan (former): University of Khartoum, Ph.D. thesis,.
- Corzo, O., Bracho, N., Vásquez, A. and Pereira, A. 2008. Energy and exergy analyses of thin layer drying of coroba slices. Journal of Food Engineering 86: 151– 161.
- Dissa, A.O., Bathiebo, D.J., Desmorieux, H., Coulibaly, O. and Koulidiati, J. 2011. Experimental characterisation and modelling of thin layer direct solar drying of Amelie and Brooks mangoes. Energy 36: 2517-2527.
- Doymaz, I. 2004. Convective air drying characteristics of thin layer carrots. Journal of Food Engineering 61: 359–364.
- Doymaz, I., 2005. Drying characteristics and kinetics of okra. Journal of Food Engineering 69: 275–279.
- Domyaz, I. 2006. Thin-layer drying behaviour of mint leaves. Journal of Food Engineering 74: 370–375.
- Doymaz, I. 2007. Air-drying characteristics of tomatoes. Journal of Food Engineering 78: 1291–1297.
- Domyaz, I. 2010. Effect of citric acid and blanching pretreatments on drying and rehydration of Amasya red apples. Food and Bioproducts Processing 88: 124– 132.
- Doymaz, I. 2011. Drying of green bean and okra under solar energy. Chemical Industry and Chemical Engineering Quarterly 17 (2): 199–205.
- Doymaz, I. and Ismail, O. 2011. Drying characteristics of sweet cherry. Food and Bioproducts Processing 89: 31–38.
- Ekechukwu, O.V. 1999. Review of solar-energy drying systems I: an overview of drying principles and theory. Energy Conversion & Management 40: 593-613.
- Elzaki, O.E. 2008. Mathematical modelling of thin layer solar drying of banana (*Musa* spp. L.) slices. Khartoum, Sudan (former):University of Khartoum, M.Sc thesis.
- FAOSTAT. 2010. Food and Agriculture Organization (FAO), Statistical Data. 2010, FAO. http://faostat.fao. org/site/339/default.aspx accessed on 20/2/2013.
- Goyal, R.K., Kingsly, A.R.P., Manikantan, M.R. and Ilyas, S.M. 2006. Thin-layer Drying Kinetics of Raw Mango Slices. Biosystems Engineering 95(1): 43–49.
- Jazini, M.H. and Hatamipour, M.S. 2010. A new physical pretreatment of plum for drying. Food and Bioproducts Processing 88: 133–137.
- Kaleta, A. and Górnicki, K. 2010. Some remarks on evaluation of drying models of red beet particles. Energy Conversion and Management 51: 2967–2978.
- Kashaninejad, M., Mortazavi, A., Safekordi, A. and Tabil, L.G. 2007. Thin-layer drying characteristics and modeling of pistachio nuts. Journal of Food Engineering 78(1): 98-108.
- Kouchakzadeh, A. and Shafeei, S. 2010. Modeling of microwave-convective drying of pistachios. Energy Conversion and Management 51: 2012–2015.
- Madhiyanon, T., Phila, A. and Soponronnarit, S. 2009. Models of fluidized bed drying for thin-layer chopped coconut. Applied Thermal Engineering 29: 2849–

2854.

- McMinn, W.A.M. 2006. Thin-layer modelling of the convective, microwave, microwave-convective and microwave-vacuum drying of lactose powder. Journal of Food Engineering 72: 113-123.
- Meziane, S. 2011. Drying kinetics of olive pomace in a fluidized bed dryer. Energy Conversion and Management 52: 1644–1649.
- Osman, E.A. 2005. Field trials for the control okra leaf curl virus disease. Khartoum, Sudan (former): University of Khartoum, MSc thesis.
- Owolarafe, O.K. and Shotonde, H.O. 2004. Some physical properties of fresh okro fruit. Journal of Food Engineering 63: 299–302.
- Sacilik, K., Keskin, R. and Elicin, A.K. 2006. Mathematical modelling of solar tunnel drying of thin layer organic tomato. Journal of Food Engineering 73: 231–238.
- Salih, S.A.M. 2008. Mathematical modeling of thin layer solar drying of guava (*Psidium guajava* L.) slices. Khartoum, Sudan (former): University of Khartoum, MSc thesis.
- Simal, S., Femenia, A., Garau, M.C. and Rosselló, C. 2005. Use of exponential, Page's and diffusional models to simulate the drying kinetics of kiwi fruit. Journal of Food Engineering 66: 323-328.
- Sharma, G. P., Verma, R. C. and Pathare, P. 2005. Mathematical modeling of infrared radiation thin layer of onion slices. Journal of Food Engineering 67: 361-366.
- Singh, G. D., Sharma, R., Bawa, A.S. and Saxena, D.C. 2008. Drying and rehydration characteristics of water chestnut (*Trapa natans*) as a function of drying air temperature. Journal of Food Engineering 87: 213– 221.
- Tripathi, K.K., Govila, O.P., Warrier, R. and Ahuja, V. 2011. Biology of *Abelmoschus esculentus* L. (Okra). Series of Crop Specific Biology Documents (35 p.), Department of Biotechnology, Ministry of Science & Technology & Ministry of Environment and Forest, Govt. of India.
- Wang, Z., Sun, J., Chen, F., Liao, X., and Hu, X. 2007. Mathematical modelling on thin layer microwave drying of apple pomace with and without hot air predrying. Journal of Food Engineering 80: 536–544.
- Xanthopoulos, G., Yanniotis, S. and Lambrinos, Gr. 2010. Study of the drying behaviour in peeled and unpeeled whole figs. Journal of Food Engineering 97: 419– 424.
- Zielinska, M. and Markowski, M. 2010. Air drying characteristics and moisture diffusivity of carrots. Chemical Engineering and Processing 49: 212–218.